

# **Fiscal Performance in 2019**

Macroeconomics and Fiscal Policy Directorate General February 23, 2019

## **Revenue Collection**

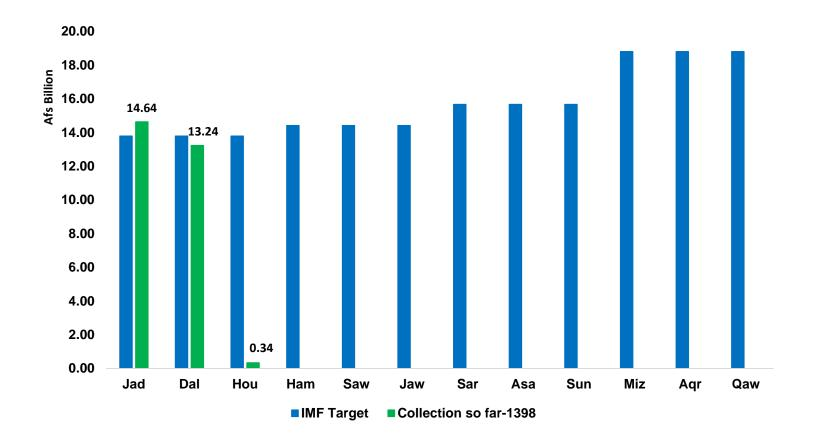
#### **Based on RMIS database**

Agencies	IMF Target	Actual Collection (bn)	Actual Vs IMF target
Custom	79.8	10.62	15.4%
Ministries	39.8	2.48	7.2%
Mustofiat	18.5	4.04	25.2%
LTO	30.5	4.41	16.7%
MTO	15.9	1.63	11.9%
STO	3.5	0.35	11.7%
Unclassified	0	4.35	0%
Total	188.06	27.88	14.8%

#### **Based on AFMIS database**

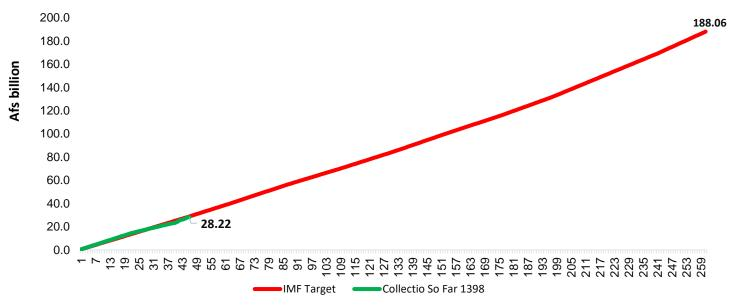
Agencies	IMF Target	Actual Collection (bn)	Actual Vs IMF target
Custom	79.8	3.81	6.9%
Ministries	39.8	5.35	19.3%
Mustofiat	18.5	0.63	4.9%
LTO	30.5	4.41	20.8%
MTO	15.9	1.68	15.2%
STO	3.5	0.00	0%
Unclassified	0	12.33	0%
Total	188.06	28.22	15.0%

### Monthly collection Vs targets (based on AFMIS data)



Collection in the first two months were Afs 294.06 million more than the IMF/Budget.

### **Daily Revenue Collection vs Target 1398**



Collection so far is Afs 28.22 billion; However, Afs 28.9 billion should have been collected so far as per the IMF target.

#### Revenue collection to date and comparison with last year

Based on RMIS database

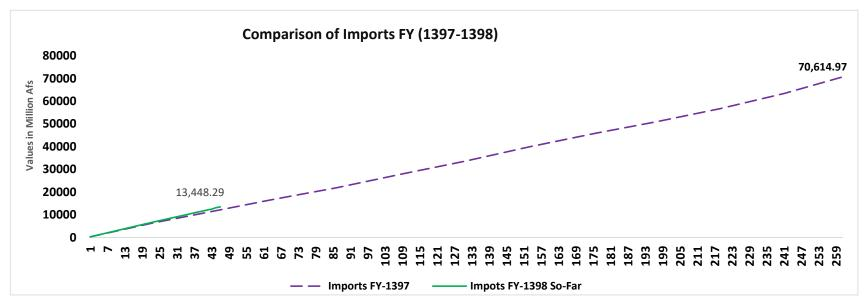
Revenue collection to date-compared to same period of last year (Afs billion)				
1397	1398	Change in value	Change in %	
25.68	27.88	2.2	8.57%	

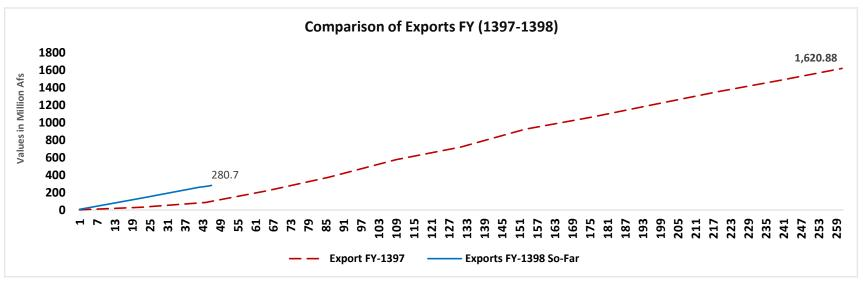
## **Import and Export summary**

Revenue Collection through export increased by 149.9% and imports increased by 25.5% compared to same period of pervious year.

Comparison of Import and Export FY (1397-98)						
	FY-1397	% Share	FY-1398	% Share	Change in Value	Change in %
Total Import	10,711.88	99.0%	13,448.29	98.0%	2,736.42	25.5%
Total Export	112.39	1.0%	280.83	2.0%	168.44	149.9%

## Import and Export comparison to FY-1397





# **Budget Execution**

## **Operating budget execution:**

Тор Е	xecting Ministries - (Million Afs)			
#	Name	Budget	Actual	Rate
1	General Directorate of National Security	18,062.70	4,564.40	25.30%
2	Ministry of Finance	2,935.50	649.8	22.10%
3	Afghanistan Atomic Energy Comission	49.1	8.8	17.90%
4	Supreme Court	3,731.70	553.3	14.80%
5	Ministry of Foreign Affairs	5,982.00	850.2	14.20%
6	National Security Council	894.9	127.1	14.20%
7	Afghanistan Academy of Sciences	253.4	34.5	13.60%
8	Ministry of Mines and petrolum	623.5	83.3	13.40%
9	Meshrano Jirga	543.7	71.4	13.10%
10	Wolesi Jirga	1,678.20	218	13.00%

Large	st Spending Ministries - (Million Afs)			
#	Name	Budge	t Actual	Rate
1	Ministry of Interior Affairs	50,651.60	4,811.30	9%
2	Ministry of Defence	71,281.80	4,633.40	7%
3	General Directorate of National Security	18,062.70	4,564.40	25%
4	Ministry of Education	36,296.80	3,182.60	9%
5	Ministry of Foreign Affairs	5,982.00	850.2	14%
6	Ministry of Finance	2,935.50	649.8	22%
7	Ministry of Higher Education	5,595.50	571.9	10%
8	Supreme Court	3,731.70	553.3	15%
9	Administrative Office of the President	6,596.90	495.2	8%
10	Independent Directorate of Local Governance	4,287.80	442.8	10%

## **Development budget execution:**

Top I	Execting Ministries - (Million Afs)			
#	Name	Budget	Actual	Rate
1	Administrative Office of the President	4,209.80	776.1	18.40%
2	Ministry of Public Health	12,873.90	1,459.30	11.30%
3	Ministry of Finance	2,551.30	156.2	6.10%
4	Urban Water Supply and Canalization Corporation	451	22.5	5.00%
5	Ministry of Public Works	12,502.00	376.1	3.00%
6	Ministry of Mines and petrolum	671.2	14.6	2.20%
7	Ministry of Refugee &Returnes	97.3	0.8	0.80%
8	Kabul Municipality	2,802.40	21.7	0.80%
9	Ministry of Rural Rehabilitation and Development	19,606.10	143.2	0.70%
10	Ministry of Interior Affairs	783.5	4	0.50%

Larg	Largest Spending Ministries - (Million Afs)				
#	Name	Budge	t Actual	Rate	
1	Ministry of Public Health	12,873.90	1,459.30	11.30%	
2	Administrative Office of the President	4,209.80	776.1	18.40%	
3	Ministry of Public Works	12,502.00	376.1	3.00%	
4	Ministry of Finance	2,551.30	156.2	6.10%	
5	Ministry of Rural Rehabilitation and Development	19,606.10	143.2	0.70%	
6	Urban Water Supply and Canalization Corporation	451	22.5	5.00%	
7	Kabul Municipality	2,802.40	21.7	0.80%	
8	Ministry of Energy and Water	6,552.60	14.6	0.20%	
9	Ministry of Mines and petrolum	671.2	14.6	2.20%	
10	Ministry of Agriculture, Irrigation & Livestock	8,139.10	7.5	0.10%	

**Development budget execution:** The following table shows spending ministries which haven't execute development budgets yet.

#	Name	Budget	Actual	Rate
1	Meshrano Jirga	15.0	-	0%
2	Wolesi Jirga	21.7	-	0%
3	Presidential Protective Service	269.4	-	0%
4	Radio and television of Afghanistan	95.7	-	0%
5	Ministry of State & Parliamentary Affairs	20.0	_	0%
6	Ministry of Defense	76.9	_	0%
7	Ministry of Foreign Affairs	873.5	_	0%
8	Ministry of Haj & Religious Affairs	356.3	_	0%
9	Ministry of Commerce and Industry	211.1	_	0%
10			_	
	Ministry of Education	3,516.1		0%
11	Afghanistan Central Civil Registration Authority	200.0	-	0%
12	Ministry of Communication and Information Technology	3,683.6	-	0%
13	Ministry of Economy	294.6	-	0%
14	Ministry of women affairs	50.8	-	0%
15	Civil Aviation Authority	3,978.7	-	0%
16	Ministry. of Transport	85.0	-	0%
17	Ministry of Frontiers and Tribal Affairs	63.4	-	0%
18	Ministry of Labor Social Affairs Martyrs and Disabled	510.0	-	0%
19	Ministry of counter narcotics	142.0	-	0%
20	Ministry of Urban development and Housing	5,131.3	-	0%
21	Ministry of Justice	185.6	-	0%
22	Attorney General Office	81.8	-	0%
23	Afghanistan National Standard Authority	36.1	-	0%
24	Independent Directorate of Local Governance	2,760.8	-	0%
25	National Environmental Protection Agency	78.7	-	0%
26	Afghanistan Academy of Sciences	15.8	-	0%
27	Independent Administrative Reforms and Civil Service	407.1	-	0%
28	General Directorate of National Security	220.0	-	0%
29	Central Statistics organization	291.2	-	0%
30	Directorate of Kochis	46.0	-	0%
31	Micro Finance Investment Support Facility for Afghanistan	328.9	-	0%
32	Da Afghanistan Brishna Shirkat	13,801.5	-	0%
33	Capital Region Independent Development Authority	910.1	-	0%
34	Afghanistan Independent Human Rights Commission	20.2	-	0%
35	Afghanistan Independent Land Authority	473.2	-	0%
36	Executive Directorate and Secretariat of Ministers Council	268.5	-	0%
37	Afghanistan Railway Authority	2,195.7	-	0%